

Automated Haematology Analysers



Haematology Redefined



Together for a better healthcare journey

The XR-Series is Sysmex's new flagship product line for laboratory haematology. It draws on XN's legacy by incorporating the many strong points that customers have come to appreciate and rely on in labs across the globe. Tailoring your haematology remains at forefront of Sysmex's commitment to deliver new value assets and improved throughput, to achieve the best performance for any laboratory.

aires.

16

Good to know... XR-Series is here

AL RACIAL CONT



Haematology Redefined

- By adopting proven state-of-the-art fluorescence flow cytometry, the new XR-Series line of instrumentation offers enhanced clinical insights using expanded cellular parameters and novel algorithms at a higher throughput.
- Augmented automation is also achieved with the incorporation of innovative modules and additional functionalities aimed to deliver increased productivity and better user experience.





Clinical Insight

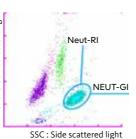
The XR-Series delivers not only seamless automation and process improvements; it further elevates the lab's diagnostic capability with more clinical parameters of proven value to both the patients and clinical stakeholders. The wider application of advanced clinical parameters (ACP) and extended inflammation parameters (EIP) provide considerable clinical insight that goes

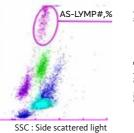



Wider Application

The CBC and DIFF Channels provide NRBC and IG in every count. Together with the WPC channel, the XR provides further differentiation between suspect malignant and reactive samples, allowing deeper insight into the immune response status of a patient. With the optional stem cell (HPC) mode, highly correlated with the CD34 by conventional flow cytometry analysis, the HPC parameter allows for simple and rapid monitoring of stem cell mobilisation without the need for an expensive and tedious process. Collectively, these channels further promote efficient diagnostic workflow and TAT reduction.

Value Beyond Convention








infections.


- The Body Fluid (BF) mode offers a simple, fast and standardised body fluid measurement at any time without the need for sample pretreatment or additional reagents. It is suitable for cerebrospinal, serous and synovial fluids, as well as CAPD.
- The two-part differentiation of white blood cells into mononuclear (MN) and polymorphonuclear (PMN) cell populations facilitate a quick distinction between viral and bacterial infections.

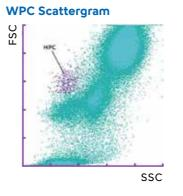
WDF scattergram



SSC : Side scattered light

- With platelet-specific dye, the PLT-F channel is designed to provide highly accurate and precise platelet count, even in thrombocytopenic or problematic samples.
- Additional parameters such as the Immature platelet fraction (IPF) offers insight into the thrombopoietic status of the patient's bone marrow

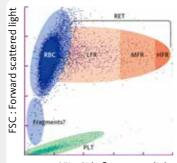




• The WDF channel boasts enhanced functionality with the availability of optional markers of inflammation (EIP) such as RE-LYMP, AS-LYMP NEUT-GI and NEUT-RI. This permits for a comprehensive assessment of cellular responses to differentiate early and advanced stages of bacterial

- The Retic channel accurately counts and assesses the reticulocytes based on its nucleic acid content and haemoglobinisation- providing a complete picture in anaemia diagnosis.
- · Available in every Retic run, RET-He standardization (Reticulocyte Haemoglobin Equivalent) supports the differentiation of classical from functional form of iron deficiency and helps in effective treatment decision and monitoring

RET scattergra



SFL : Side fluorescent light

Enhanced Cell Differentiation, Better Visualisation

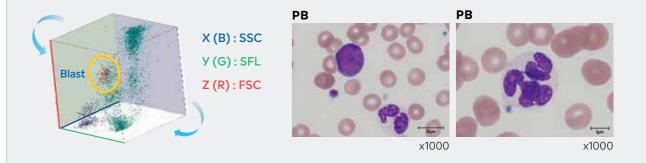
With enhanced reagent formulation and multidimensional differential analysis (3D) display of cell clusters, the XR-Series affords better visualisation and facilitates enhanced identification of cell clusters with much ease and visibility. This is especially beneficial in labs handling many samples of low WBC count.

A Case of MDS with excess blasts

- PBF count : ~ 20% blast
- XR count: ~ 21% IG + Blast Flag

3D Scattergram (WPC)

The rotatable 3D scattergram of the WPC channel clearly shows a cluster of abnormal cells (blast) in the high FSC area verified under microscopy as blasts. Dysplastic neutrophils (hypogranularity and abnormal nuclear lobulation) were characteristically present in the PBF.

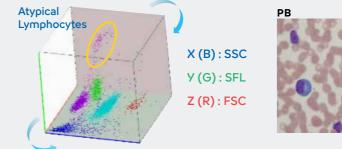


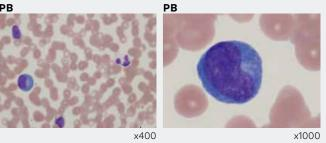
A Case of Atypical Lymphocytes in COVID-19

- PBF count: 3% Atypical lymphocytes
- XR count: 2.8% Antibody synthesising lymphocytes (AS-Lymp)

3D Scattergram (WDF)

The 3D scattergram of the WDF channel shows a cluster of lymphocytes extending towards the high fluorescent intensity area which correspond to presence of lymphocytes with highly basophilic cytoplasm in the PBF.

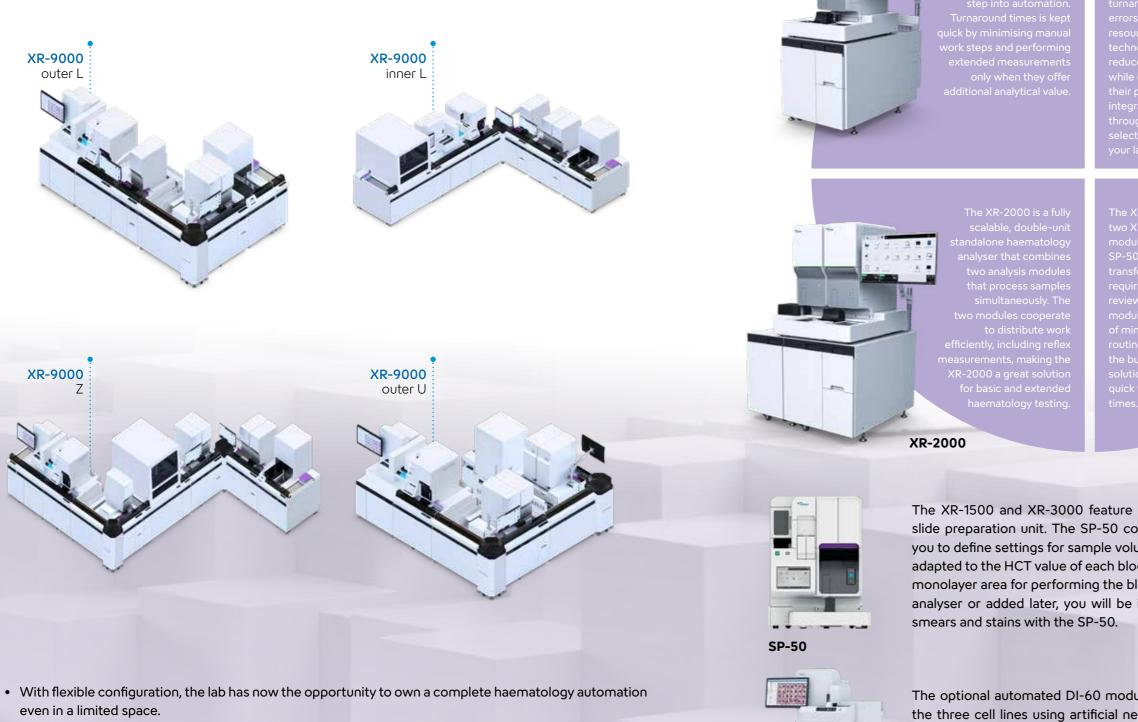




*Case reports adapted from Sysmex XR WB clinical case report

Automation at its best

Optimised and timesaving workflows, increased productivity and improved TAT are the promises of the XR-Series of scalable automation. With a highly customisable, configurable, and integratable range of analytical and peripheral modules, the XR-Series is more than ready to meet the ever-changing needs and demands of the lab, regardless of size and complexity.



Up to 24 analytical module is possible.

XR-1000

e XR-1000 is a fi

for a worry-free, walk-away standardised laboratory workflow

The introduction of pioneering components, such as the BT-50 for a true walk-away QC handling and management, guarantees a positive user experience to the next level. With the compact Tube Sorter (TS-01) and Tube Archival (TA-01), a busy laboratory can enjoy heightened automation for optimised lab operations The Tube Sorter (TS-10) is an alternative solution that combines both sorting and archival function, ensuring all post-analytical needs are addressed, whether for EDTA sample tube storage or sorting for additional test investigation such as ESR or HbA1c*.



The BT-50 offers the world's first hands-free and fully automated control of QC material handling, from storage and preparation to measurement. It can facilitate automatic cleaning and selective shutdown of instruments as The Integrated Tube Sorter and Archiver (TS-10) allows the sorting of samples for quick identification and timely action, optimising work processes and leading to a reduction in turnaround time (TAT).

TS-10



required.

Benefits:

- Reduced manual efforts for QC with automated QC material storage, preparation, and optimised mixing procedures.
- Eliminates waste in process by scheduled startup and automated QC handling.
- Enables higher level of automation to support staff shortages.

Benefits:

- Tube sorting and archival system (2-in-1 system)
- Standardise and optimises complex sample workflows
- One system for different workloads {500 -1000 sample tubes/hr)
- Liberate lab techs from time-intensive manual scanning tasks



The compact TA-01 and TS-01 offers split functionality of samples archival and sorting. The tube archival (TA-01) module will appeal to customers with limited space but in need of archival function. The TS-01 will best suit customers with connectivity requirements for 3rd party EDTA testing (i.e., ESR, HbA1c)*.

TS-01 / TA-01 Benefits:

- Increased efficiency with highly customisable and automated post-analytical processing of EDTA tubes for further test or storage
- Hands-free sorting and archiving
- Compact and affordable solution
- * Selected model and countries. Please contact your local Sysmex representatives for more information.

XR-1500





The XR-1500 and XR-3000 feature an integral SP-50, a high-quality, fully integrated slide preparation unit. The SP-50 comes with different throughput options -allowing you to define settings for sample volume, speed and angle of the spreader blade. Autoadapted to the HCT value of each blood sample, the length of the smear ensures a wide monolayer area for performing the blood cell differential count. Whether built into your analyser or added later, you will be impressed by the consistent high quality of your

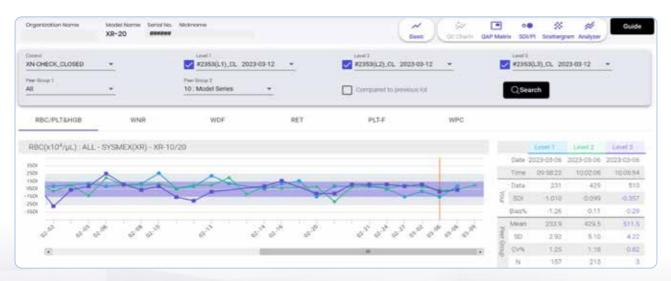
The optional automated DI-60 module provides high-resolution, digitalized images of the three cell lines using artificial neural network (ANN) technology . It automatically locates, pre-classifies (WBC) and pre-characterizes (RBC) cells with excellent accuracy. Equipped with different software applications, the DI-60 offers objective and standardised method of cell identification in a rapid way resulting to higher productivity.

Laboratory's Performance to the Next Level

With thoughtful innovation, the XR-Series highly intuitive software provides added value to the lab that seeks more effective and labour-saving processes while promoting better patient care and diagnostic management practices.

Caresphere XQC

With the XR-Series, smart QC management goes beyond automation. The Caresphere XQC, a revolutionary Sysmex digital platform and inter-laboratory QC tool, supports real-time quality assessment of laboratory QC data with a large peer group at a global scale. Not only does this online tool promotes the lab's quality assurance but also build the confidence in meeting regulatory requirements.



HCLAB WAM

The HCLAB Work Area Manager (WAM), affords full utilization of XR's capability using advanced rule-based decision support technology. It provides a dynamic platform to create a system of highly customisable onboard rule set that promote efficient workflow and higher productivity. (e.g., CBC-O to resolve problems caused by interferences such as caused by cold agglutinins). Enhancing sample and data process management through HCLAB WAM, promotes TAT improvement and ensure an efficient use of the lab staff's time.



Concentrated Reagent System



RU-20: Reagent Preparation Unit

The RU-20 ensures uninterrupted lab operations by minimising the frequency of reagent change. It functions by automatically diluting the concentrated Cellpack DST to provide a constant supply of diluent to the XR and SP modules, all for greater convenience and improved workflow.

... and more.

Continuously advancing, the XR-series provides a range of scalable fit-for-purpose haematology solutions regardless of the laboratory needs and demands.

Automated back-up function

Scheduled start-up

Automated shutdown

Cell population

enhancing reagent

3D Scattergram





Faster



Convenient

Intuitive

Improved Turnaround-Time (TAT) by reducing Reagent Replacement Frequency by 25 times.





Great for your lab, great for patients

At Sysmex, the patients' well-being is the driving purpose behind our advancement of healthcare. XR-Series delivers high-quality diagnostic support in the shortest possible time through an optimised workflow, which supports not only the laboratory staff but also the clinicians treating their patients.

X



KEY SPECIFICATIONS

NOTES:

	Principle	Fluorescence Flow Cytometry Hydrodynamically-focused DC Detection Method Cyanide-free SLS Hgb Method
	Analysis Mode	Whole Blood Mode L-WBC Mode Pre-dilution Mode Body Fluid Mode HPC Mode
	Throughput	CBC/ CBC+DIFF: 110 samples/ hr (XR-1000) CBC/ CBC+DIFF: 220 samples/ hr (XR-2000)
	Sample Aspiration volume	Whole Blood: 88uL Body Fluids: 88uL PD mode: 70 ul*
	Reportable Parameters	 Standard (30): WBC, NRBC#, NRBC%, RBC, HGB, HCT, MCV, MCH, MCHC, RDW-SD, RDW-CV, MicroR%, MacroR%, PLT-I, PDW, MPV, PCT, P-LCR, NEUT#, NEUT%, LYMPH#, LYMPH%, MONO#, MONO%, EO#, EO%, BASO#, BASO#, IG#, IG%, Optional (17): RET#, RET%, IRF, LFR, MFR, HFR, RET-He, RBC-He, Delta-He, HYPO-He%, HYPER- He%, PLT-O, PLT-F, IPF, IPF#, HPC#/%
		Extended Inflammation Parameters -EIP (6) ^Δ NEUT-GI, NEUT-RI, RE-LYMP%, RE-LYMP#, AS-LYMP%, AS-LYMP#
	Body Fluid Analysis	CSF, Serous, Synovial, CAPD
	Data storage Capacity Samples stored: Patient information: Analysis registration:	 100,000 results (incl. histograms and scattergram) 10,000 records 2,000 records
	Quality Control X-bar or L-J Xbar M Quality Control files	 Tri-level QC material for all parameters Bi-level Body Fluid QC materials 300 plots x 94 files (L-J) 300 plots x 5 files (XbarM) 99 files (300 plots per file)
	Linearity WBC RBC HGB HCT	0.00 - 440.00 x 10 ³ /µL 0.00 - 8.60 x 10 ⁶ /µL 0.0 - 26.00 g/dL (0.0 - 16.14 mmol/L) 0.0 - 75.0%
	PLT NRBC# NRBC% RET% RET#	0 - 5000 x 10 ³ /µL 0.0 - 20.0 x 10 ³ /µL 0.0 - 600.0 / 100 WBC 0.00 - 30.00% 0.0000 - 0.7200 x10 ⁶ /µL

* Dilution of 20 μL of whole blood with 120 μL of CELLPACK DCL (7-time dilution) $^{\Delta}$ By license activation. Not approved in all markets.



Sysmex Asia Pacific Pte Ltd Tel +65 6221-3629 www.sysmex-ap.com

Sysmex India Pvt. Ltd Tel +91 (22) 6112-6666 **www.sysmex.co.in**

PT Sysmex Indonesia Tel +62 (21) 3002-6688 www.sysmex.co.id Sysmex (Malaysia) Sdn Bhd Tel +60 (3) 5870-5288 www.sysmex.com.my

Sysmex New Zealand Ltd Tel +64 (9) 630-3554 www.sysmex.co.nz

Sysmex (Thailand) Co., Ltd Tel +66 (2) 032-2536 www.sysmex.co.th Sysmex Philippines Inc. Tel +63 (2) 621-2460 www.sysmex.com.ph

Sysmex Vietnam Co., Ltd Tel +84 (028) 3997 9400 **www.sysmex.com.vn** Sysmex Vietnam Co., Ltd (Hanoi Branch) Tel +84 (024) 3776-7020 www.sysmex.com.vn

Sysmex Australia Pty Ltd Tel +61 (2) 9016-3040 www.sysmex.com.au